Your Super Treasure Hunt Game

Game Name: the name of the game

Game Number: 200-92NS3Y5
Game Date Created: 2015-10-17



Super Treasure Hunt Instructions

- Print out these 24 pages.
- Each printed pages contains all the Clues to hide in one location.
- Just cut out the clues from one page at a time and place them together into the specified location.
- For parties with more than 7 children, Split the group into teams (4-6 kids per team) and hide a copy of the clues for each team. So, with 2 teams, print the Treasure Hunt twice.
- The last printed pages have the first Clue the kids get to start the game (written in plain english)
 and the final Congratulations Message which goes into the Treasure Chest. Lock the Treasure
 Chestwith the combination lock after you put in the treasure and also the Congratulations
 Message.
- You can print from any internet computer for the next 30 days You just need your ticket number, which was emailed to you with your order.

For Parents Eyes Only!!! - This may come in handy if the kids get stuck.



Super Treasure Hunt Cheat Sheet - For Parents Eyes Only

ONEAB TWOAB THREEAB FOURAB FIVEAB SIXAB SEVAB EIGHTAB NINEAB

② ★ / × = SIXVERYBIGWORD CLUESLONGASHELL EBLIEVEENHOLONG TISANOTHERLONGY HUMUJNGOUISEED

幸 🔥 🏣) 🖛 = SEVEN HORSES IN A FIELD

古今)) 🏂 **=** EIGHT IS A GREAT NUMBER

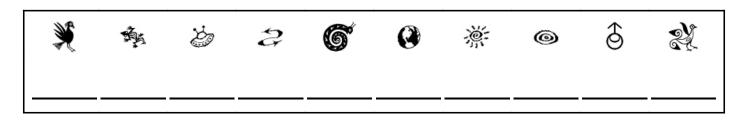
🎇 🔖 🗑 🗯 🗘 🖨 TEN ROCKS TO GET AND STACK

* 滋 🕍 📞 🌴 ∞ ∞ 🖿 THE MIDDLE COMBINATION NUMBERN IS 33

* * * THE LAST COMBINATION NUMBER IS 45

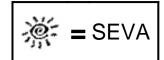
Instructions for This Page: Hide this page in the location represented by this clue: (Location #1) **ONE IS THE NUMBER OF THIS CLUE**

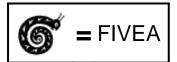


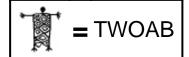


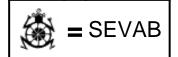


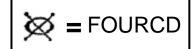















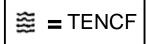


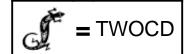


Keys open locks with the same number. You might need a key more than once.

(Location #2) ONEA TWOA THREEA FOURA FIVEA SIXA SEVA EIGHTA NINEA TENA



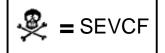








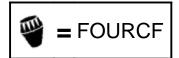
















Keys open locks with the same number. You might need a key more than once.

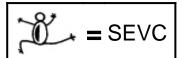
(Location #3) ONEAB TWOAB THREEAB FOURAB FIVEAB SIXAB SEVAB EIGHTAB NINEAB TENAB

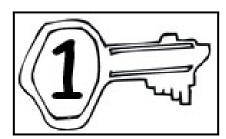










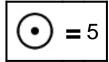


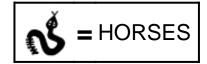
Keys open locks with the same number. You might need a key more than once.

(Location #4) ONECD TWOCD THREECD FOURCD FIVECD SIXCD SEVCD EIGHTCD NINECD TENCD

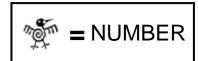






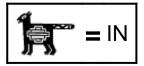







(Location #5) ONECF TWOCF THREECF FOURCF FIVECF SIXCF SEVCF EIGHTCF NINECF TENCF





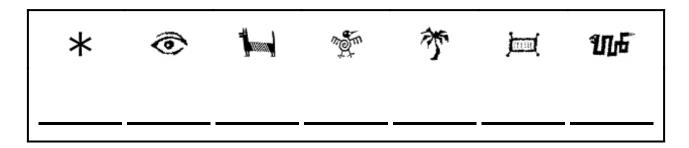


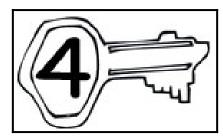


Keys open locks with the same number. You might need a key more than once.

(Location #6) SIXVERYBIGWORD CLUESLONGASHELL EBLIEVEENHOLONG TISANOTHERLONGY HUMUJNGOUISEED







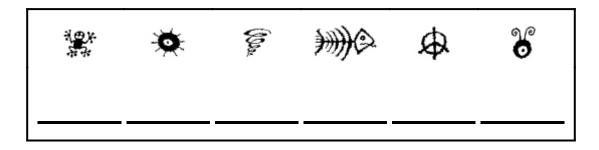
Keys open locks with the same number. You might need a key more than once.






Keys open locks with the same number. You might need a key more than once.








Keys open locks with the same number. You might need a key more than once.

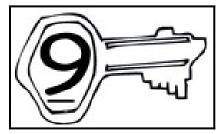
Page 11 of 24

Hide this page in the location represented by this clue:

(Location #9) ONEC TWOC THREEC FOURC FIVEC SIXC SEVC EIGHTC NINEC TENC







Keys open locks with the same number. You might need a key more than once.

Page 12 of 24



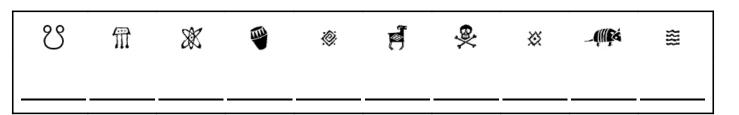
*	黛	†	C o	于	මෙ	©

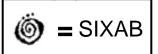
Page 13 of 24

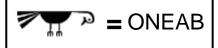
This page creates a Lockbox. Tape the lock to the outside of the lockbox, and put all of the clues from this page inside the lockbox.

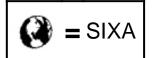










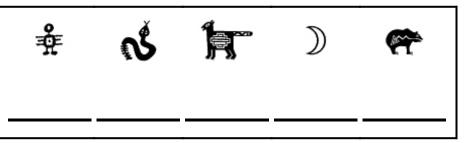


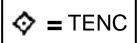
Page 14 of 24

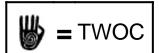
This page creates a Lockbox. Tape the lock to the outside of the lockbox, and put all of the clues from this page inside the lockbox.

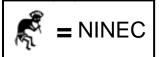










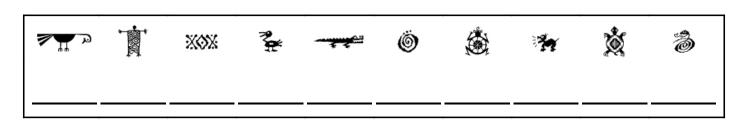


Page 15 of 24

This page creates a Lockbox. Tape the lock to the outside of the lockbox, and put all of the clues from this page inside the lockbox.







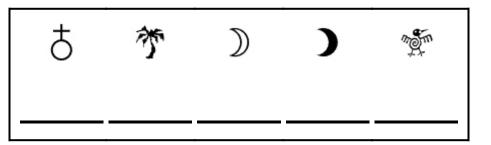


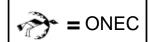
Page 16 of 24

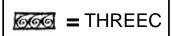
This page creates a Lockbox. Tape both locks to the outside of the lockbox, and put all of the clues from this page inside the lockbox.

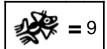

















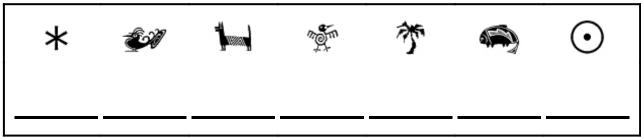
Page 17 of 24

This page creates a Lockbox. Tape both locks to the outside of the lockbox, and put all of the clues from this page inside the lockbox.












Page 18 of 24

This page creates a Lockbox. Tape both locks to the outside of the lockbox, and put all of the clues from this page inside the lockbox.







Page 19 of 24

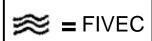
This page creates a Lockbox. Tape both locks to the outside of the lockbox, and put all of the clues from this page inside the lockbox.





$$Q = WELL$$





Page 20 of 24

This page creates a Lockbox. Tape the lock to the outside of the lockbox, and put all of the clues from this page inside the lockbox.



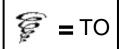


Page 21 of 24

This page creates a Lockbox. Tape both locks to the outside of the lockbox, and put all of the clues from this page inside the lockbox.





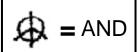


Page 22 of 24

This page creates a Lockbox. Tape both locks to the outside of the lockbox, and put all of the clues from this page inside the lockbox.

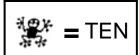












This is the greeting message and first clue.

Page 23 of 24

Cut out and fold up this greeing card style clue for to the kids to start the game with. This is all that they will need to get going.

Fold it with the words inside right, large artwork on front, and smaller artwork on the back of the card.







Hello Brave Adventurers
A magnificent treasure awaits you,
if you can get the treasure chest open.
To do that you will need to open the lock.
It will not be easy.

To begin, here is your first clue
ONE IS THE NUMBER OF THIS CLUE
Good Luck. You will need it!

Congratulations Greeting Card

Page 24 of 24

Cut out this card and fold it in half twice, keeping the the chest artwork to the outsides. This creates the final congratulations message card to place into the locked treasure chest.









₩★#♀∾資験