Your Super Treasure Hunt Game

Game Name: the name of the game

Game Number: 2-XSV067Y

Game Date Created: 2015-10-21



Super Treasure Hunt Instructions

- Print out these 24 pages.
- Each printed pages contains all the Clues to hide in one location.
- Just cut out the clues from one page at a time and place them together into the specified location.
- For parties with more than 7 children, Split the group into teams (4-6 kids per team) and hide a copy of the clues for each team. So, with 2 teams, print the Treasure Hunt twice.
- The last printed pages have the first Clue the kids get to start the game (written in plain english)
 and the final Congratulations Message which goes into the Treasure Chest. Lock the Treasure
 Chestwith the combination lock after you put in the treasure and also the Congratulations
 Message.
- You can print from any internet computer for the next 30 days You just need your ticket number, which was emailed to you with your order.

For Parents Eyes Only!!! - This may come in handy if the kids get stuck.



Super Treasure Hunt Cheat Sheet - For Parents Eyes Only

å 🚳 💥 ♦ ♂ 🐠 💥 🚉 😑 TWO IS GOOD ON A TUESDAY OK OK

* THREE CAT CUDDLE

※ 6 C № 0 === 0 5 === FOUR IS THE FOURTH NUMBER OF A TOTAL OF

♦ 🛊 🐧 🚧 🐧 🗱 🗱 🕳 FIVE CANDLES, HO, HO, HO

Y F 🍇 ೂ / ﴿ (6 = SIX CLUES I HAVE WRITTEN THIS CLUE IS VERY LONG

獵裳冊 ② 🏟 ♀ 🖁 * 🧰 = ONEE TWOE THREEE FOURE FIVEE SIXE SEVE EIGHTE NINEE TENE

Ø U → O MO T O MO TO MO TO O MO TO O

© ≒ ≅ = THE FIRST COMBINATION NUMBER IS 3

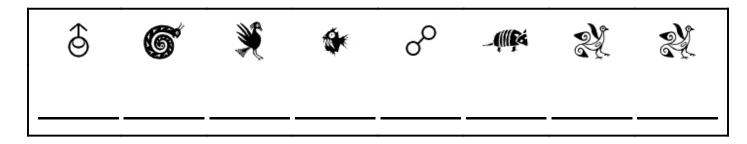
© 🕊 🖂 🙆 💕 🛓 THE LAST COMBINATION NUMBER IS 5

Hide this page in the location represented by this clue:

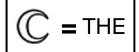
(Location #1) ONE IS THE NUMBER OF THIS CLUE EIGHT NOW

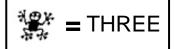
TEN










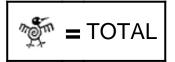




Keys open locks with the same number. You might need a key more than once.

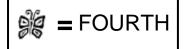
Instructions for This Page: Hide this page in the location represented by this clue: (Location #2) **TWO IS GOOD ON A TUESDAY OK OK**

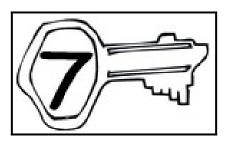












Keys open locks with the same number. You might need a key more than once.













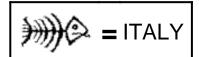


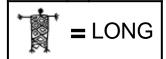















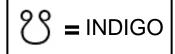
Keys open locks with the same number. You might need a key more than once.

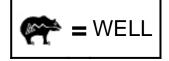
Hide this page in the location represented by this clue:

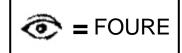
(Location #4) FOUR IS THE FOURTH NUMBER OF A TOTAL OF

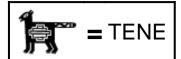




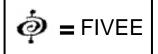


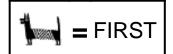


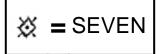















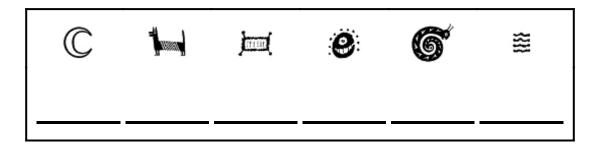
Keys open locks with the same number. You might need a key more than once.

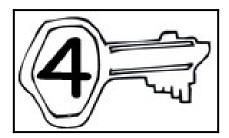
Hide this page in the location represented by this clue:

(Location #6) SIX CLUES I HAVE WRITTEN THIS CLUE IS VERY

LONG








Keys open locks with the same number. You might need a key more than once.





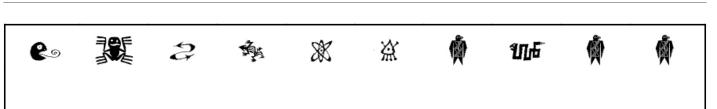
Keys open locks with the same number. You might need a key more than once.

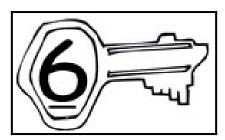
Page 10 of 24

Hide this page in the location represented by this clue:

(Location #8) ONEE TWOE THREEE FOURE FIVEE SIXE SEVE EIGHTE NINEE TENE








Keys open locks with the same number. You might need a key more than once.

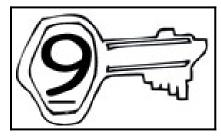
Page 11 of 24

Hide this page in the location represented by this clue:

(Location #9) NINE INDIGO IGLOO ITCHY ITALY IPSWITCH INSANE IMAGINE IGMOON IPPDDOOD



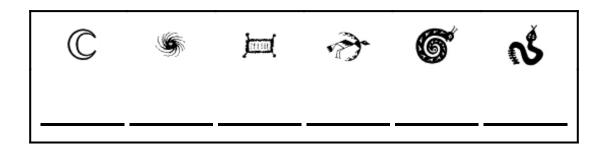




Keys open locks with the same number. You might need a key more than once.

Page 12 of 24





Page 13 of 24

This page creates a Lockbox. Tape the lock to the outside of the lockbox, and put all of the clues from this page inside the lockbox.

the









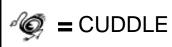










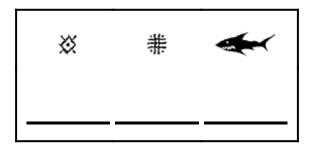


Page 14 of 24

This page creates a Lockbox. Tape the lock to the outside of the lockbox, and put all of the clues from this page inside the lockbox.

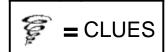
the













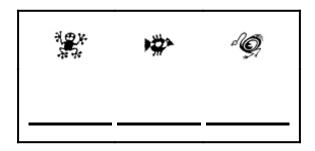


Page 15 of 24

This page creates a Lockbox. Tape the lock to the outside of the lockbox, and put all of the clues from this page inside the lockbox.









locks showing.

Page 16 of 24

This page creates a Lockbox. Tape both locks to the outside of the lockbox, and put all of the clues from this page inside the lockbox.





























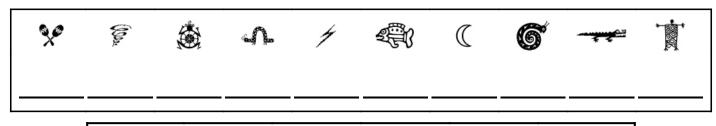


Page 17 of 24

This page creates a Lockbox. Tape both locks to the outside of the lockbox, and put all of the clues from this page inside the lockbox.

Treasure







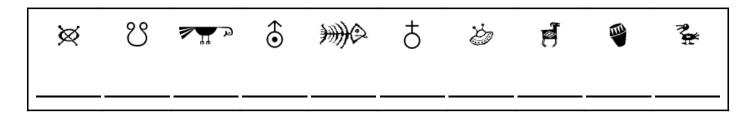


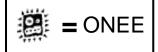
Page 18 of 24

This page creates a Lockbox. Tape both locks to the outside of the lockbox, and put all of the clues from this page inside the lockbox.







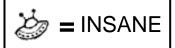


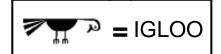
Page 19 of 24

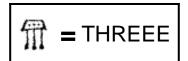
This page creates a Lockbox. Tape both locks to the outside of the lockbox, and put all of the clues from this page inside the lockbox.











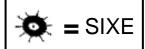


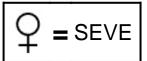
Page 20 of 24

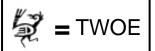
This page creates a Lockbox. Tape the lock to the outside of the lockbox, and put all of the clues from this page inside the lockbox.











Page 21 of 24

This page creates a Lockbox. Tape both locks to the outside of the lockbox, and put all of the clues from this page inside the lockbox.




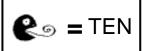


Page 22 of 24

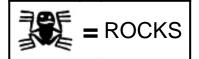
This page creates a Lockbox. Tape both locks to the outside of the lockbox, and put all of the clues from this page inside the lockbox.













This is the greeting message and first clue.

Page 23 of 24

Cut out and fold up this greeing card style clue for to the kids to start the game with. This is all that they will need to get going.

Fold it with the words inside right, large artwork on front, and smaller artwork on the back of the card.







Hello Brave Adventurers
A magnificent treasure awaits you,
if you can get the treasure chest open.
To do that you will need to open the lock.
It will not be easy.

To begin, here is your first clue
ONE IS THE NUMBER OF THIS CLUE
EIGHT NOW TEN
Good Luck. You will need it!

Congratulations Greeting Card

Page 24 of 24

Cut out this card and fold it in half twice, keeping the the chest artwork to the outsides. This creates the final congratulations message card to place into the locked treasure chest.



Fold it with the clues inside and "You've Done It" on front.





○ = .
◎ = KIDS
≈ = WELL
○ = MESSAGE
○ = !
※ = CONGRATULATIONS
∞ = DONE